

DATE:

CHECKED:

## HRL-2000-1 HEATLESS DESICCANT AIR DRYER GENERAL ARRANGEMENT

SHEET: 1 OF 2

DRAWING NO.

SCALE: N/A

AT20-286

REV.

TOLERANCES UNLESS OTHERWISE SPECIFIED:

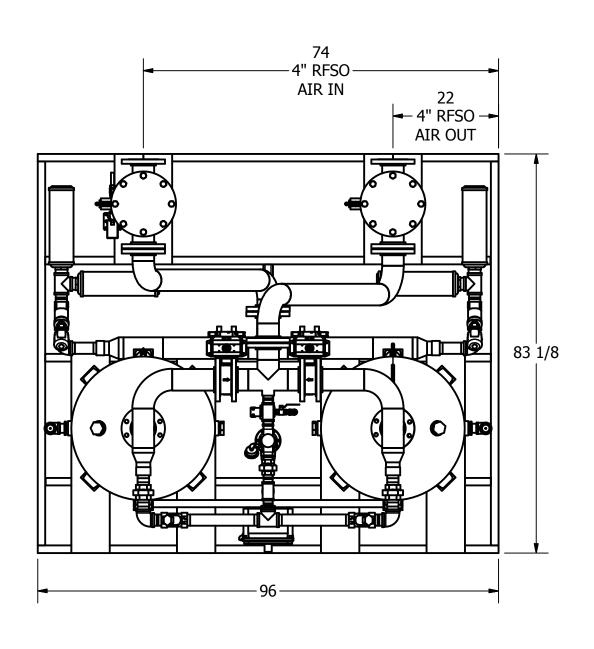
FRACTIONS =  $\pm$  1/4 "
ANGLES =  $\pm$  3°

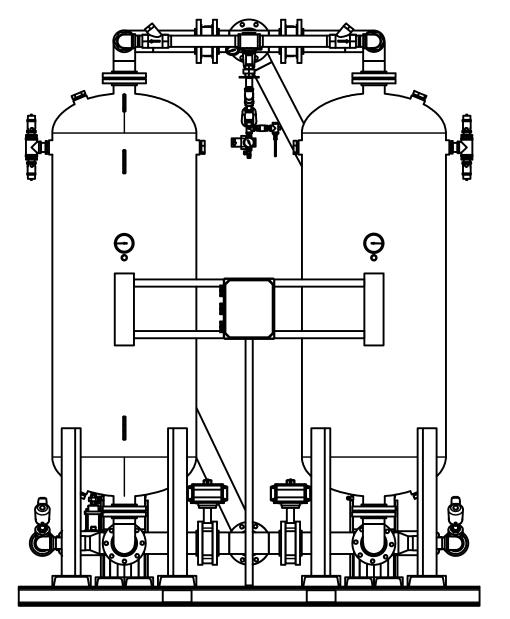
INCHES =  $\pm$  1/2 " FINISH = 250 REV. ECO.

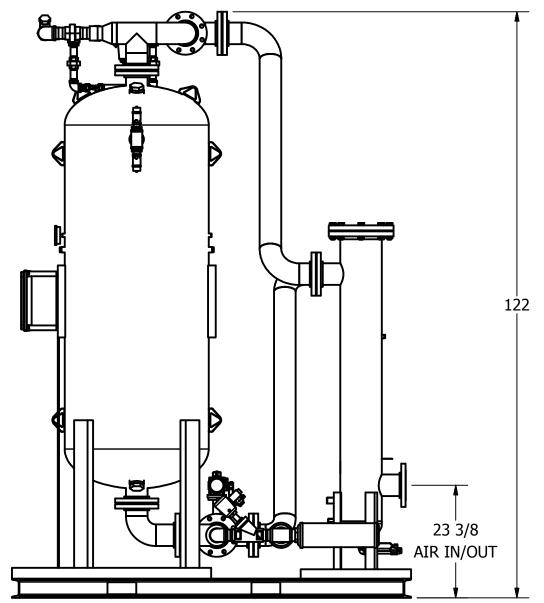
0782

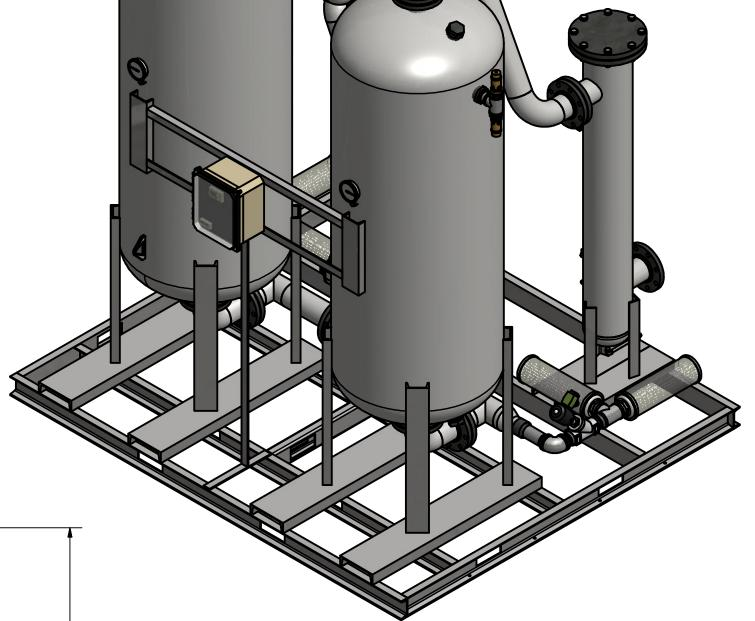
THE SPECIFICATIONS AND DRAWINGS DISCLOSED HEREIN ARE THE SOLE PROPERTY OF ALTEC AIR, AND SHALL NOT BE COPIED OR USED AS THE BASIS FOR SALE OR MANUFACTURE WITHOUT EXPRESS WRITTEN PERMISSION.

REVISION LOG		
DESCRIPTION	DATE	APPROVED
CHANGED C-C TO 52", REVISED LLS	10/24/2018	WS









**PRELIMINARY** 



## HRL-2000-1 HEATLESS DESICCANT AIR DRYER **GENERAL ARRANGEMENT**

AT20-286

DRAWING NO.

OTHERWISE SPECIFIED:

FRACTIONS =± 1/4 "

**TOLERANCES UNLESS** 

ANGLES =  $\pm$  3° INCHES = $\pm$  1/2 "

FINISH = 250

THE SPECIFICATIONS AND DRAWINGS DISCLOSED HEREIN ARE THE SOLE PROPERTY OF ALTEC AIR, AND SHALL NOT BE COPIED OR USED AS THE BASIS FOR SALE OR MANUFACTURE WITHOUT EXPRESS WRITTEN PERMISSION.

		REVISION LOG		
REV.	ECO.	DESCRIPTION	DATE	APPROVED
D	0782	CHANGED C-C TO 52", REVISED LLS	10/24/2018	WS

PARTS LIST

DRAWN: MR ITEM DESCRIPTION QTY SCALE: N/A SHEET: 2 OF 2 CHECKED: DATE: CHECK VALVE, PURGE 1 2 ANGLE BODY VALVE, REPRESS 2 PRESSURE REGULATOR, PURGE 3 1 PRESSURE GAUGE, PURGE 4 1 CHECK VALVE, OUTLET 2 5 PARTICULATE FILTER, CONTROL 6 1 7 DEW POINT MONITOR (OPTIONAL) 1 RELIEF VALVE, TANK 4 8 PRESSURE REGULATOR, CONTROL 9 1 PRESSURE GAUGE, CONTROL 10 PRESSURE GAUGE, TANK 11 BUTTERFLY VALVE, INLET 12 2 COALESCER PRE-FILTER 1 13 ZERO LOSS DRAIN 14 1 ANGLE BODY VALVE, EXHAUST 15 MUFFLER, EXHAUST 16 4 PARTICULATE AFTER-FLTER 17 2,200 LBS DESICCANT 18 Ô

REV.

